



- 1. Remove Invisi from the individual stay-fresh pouch.
- **2.** Hold onto the edge of the Invisi.
- 3. Fit discreetly onto your car's vent.

Do not allow exterior of Invisi to touch surfaces.













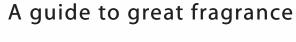
The Tree design and LITTLE TREES are trademarks. © Julius Sämann Ltd.

Saxon





# User Guide
















## Tree

#### Hang anywhere for long-lasting fragrance.

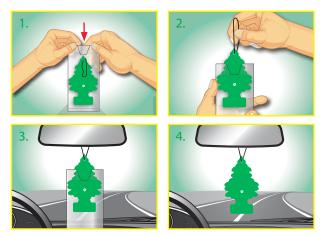
- 1. Open top of bag. 2. Pull Tree out about 1 cm.
- **3.** Each week pull Tree out another 1 cm. Expose Tree more or less to adjust strength. **4.** Hang freely! Keep off any surfaces.



Little Trees

#### The versatile way to bring freshness into your car. Remove Clip from the packaging.

**1.** Place the Clip in your favourite place. Such as your rearview mirror, headrest, gear-stick or wherever you like. Do not allow coloured exterior layer to touch surfaces.









### Bottle air freshener with unique wick delivery system.

1. Remove the seal from the Bottle. 2. Screw on cap **tightly**. 3. To hang the Bottle, feed the lace through the ring. Do not make a knot. 4. Ensure the Bottle is 3 cm away from the mirror. 5. Turn the Bottle upside down for 2-3 seconds to release the fragrance. Repeat this step when required. 6. Regularly check that the lid is closed **tightly**. Always keep Bottle upright, do not allow Bottle or cap to lay flat on any surfaces.











